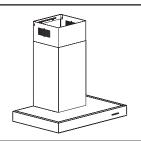


SPECIFICATION SHEET

B53 SERIES RANGE HOOD



Clean lines and contemporary style make this wall-mounted, stainless steel hood a popular choice.

FEATURES

- Wall mount
- Finish: 430 Stainless Steel #4 Brushed
- Widths: 29-1/2", 35-1/4"
- Telescopic flue accommodates 8' to 9' ceilings
- 6" round duct connector/backdraft damper
- Convertible to non-ducted operation (requires Model No. RK56 sold separately)
- Halogen lighting (2 Type JC, 12V, 20W, G-4 Base bulbs included)
- 5 push-button controls: blower on-off, blower low speed, blower medium speed, blower high speed, light on-off
- Single centrifugal blower
- Dishwasher-safe filters feature a quick-release latch
- Cord-connected

OPTIONS

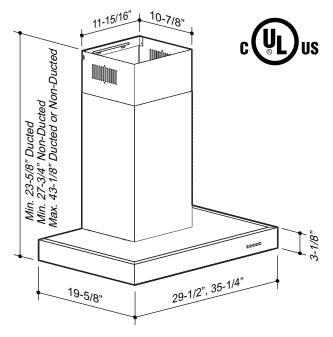
- Flue extension for 10' ceiling (Model No. FXN53SS) (32-1/2" long) (ducted or non-ducted)
- Non-duct recirculation kit (Model No. RK56)
- Replacement non-ducted recirculating filter (Model No. ROUNDFILTER)
- Replacement grease filters available (97018027 for Model B5330SS) (97018028 for Model B5336SS)
- Make-up air dampers (Models MD6TU & MD8TU)

SPECIFICATIONS

VOLTS	AMPS	CFM	SONES	DUCT	
120	3.3	450 (high)	8.5 (high)	6" round	
		190 (low)	2.5 (low)	o rouna	



HVI-2100 CERTIFIED RATINGS comply with new testing technologies and procedures prescribed by the Home Ventilating Institute, for off-the-shelf products, as they are available to consumers. Product performance is rated at 0.1 in. static pressure, based on tests conducted in a state-of-the-art test laboratory. Sones are a measure of humanly-perceived loudness, based on laboratory measurements.



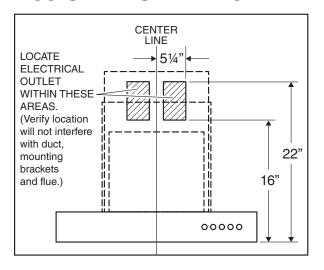
Mount range hood so bottom of hood is 30" minimum above cooking surface.

Broan-NuTone LLC Hartford, Wisconsin www.broan.com 800-558-1711

REFERENCE	QTY.	REMARKS	Project
			Location
			Architect
			Engineer
			Contractor
			Submitted by Date

31E 99045126A

B53 SERIES WIRING



1. GROUNDING INSTRUCTIONS

This appliance must be grounded. In the event of an electrical short circuit, grounding reduces the risk of electric shock by providing an escape wire for the electric current. This appliance is equipped with a cord having a grounding wire with a grounding plug. The plug must be plugged into an outlet that is properly installed and grounded.

NOTE:

A recessed "clock" outlet is recommended.

 Position the electrical outlet within the space covered by the decorative flue and where it will not interfere with the round duct. Make sure the outlet is no further than 14" from where the cord exits from the hood and that the outlet does not

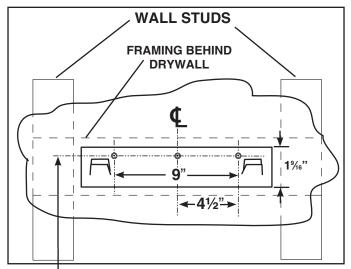
interfere with a mounting bracket fastening area or where the decorative flue touches the wall.

B53 SERIES MOUNTING

 Construct wood wall framing that is <u>flush</u> with interior surface of wall studs.

Make sure:

- a) the framing is centered over installation location.
- b) the height of the framing will allow the mounting bracket to be secured to the framing within the dimensions shown.
- 2. After wall surface is finished, carefully center and level the hood mounting bracket and secure it to wall framing with (3) #8 x 1-1/2" mounting screws. Tighten the screws completely.



43-9/16" = bottom of hood 30" above cooktop 49-9/16" = bottom of hood 36" above cooktop

Desired Hood Distance Above 36" High Cooktop (see note 1)

		30"	31"	32"	33"	34"	35"	36"	
Ceiling Height	Duct Method	Mounting Bracket Mounting Holes Location Above 36" High Cooktop							
8 Feet	Ducted	43-9/16"	44-9/16"	45-9/16"	46-9/16"	47-9/16"	48-9/16"	49-9/16"	
	Non-Ducted	43-9/16"	44-9/16"	45-9/16"					
9 Feet	Ducted	43-9/16"	44-9/16"	45-9/16"	46-9/16"	47-9/16"	48-9/16"	49-9/16"	
	Non-Ducted	43-9/16"	44-9/16"	45-9/16"	46-9/16"	47-9/16"	48-9/16"	49-9/16"	
10 Feet (see note 2)	Ducted	43-9/16"	44-9/16"	45-9/16"	46-9/16"	47-9/16"	48-9/16"	49-9/16"	
	Non-Ducted	43-9/16"	44-9/16"	45-9/16"	46-9/16"	47-9/16"	48-9/16"	49-9/16"	

Notes:

- 1 A maximum height of 36" above the cooktop is recommended for best capture of cooking impurities. The bottom of the hood MUST NOT BE LESS than 30" above the cooktop. Distances over 36" above the cooktop are at the installer's and user's discretion providing that the ceiling height and flue length permit.
- 2 Requires 10-ft. flue extension accessory Model Number FXN53SS.

